# South Carolina Tax Revenue Generated by Credit Unions

PALMETTO PUBLIC DEPOSITS COALITION

Credit unions make substantial contributions to tax revenue at the federal and state levels. Credit unions pay direct taxes (e.g. FICA taxes, personal income taxes, property taxes and sales taxes, among others), and generate indirect tax revenue through the contracting of vendors and suppliers.

Tax Revenue From Credit Union Activities 2023 Sum

335.0M

Direct Federal Taxes Paid by CUs 2023 Sum

105.0M

Direct State Taxes Paid by CUs 2023 Sum

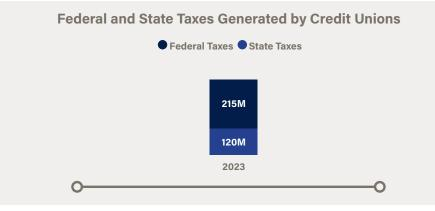
### 38.1M

Direct Taxes 2023 Sum

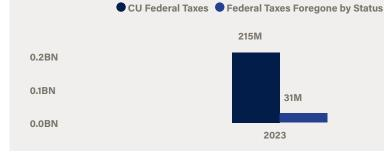
**0.1BN** 

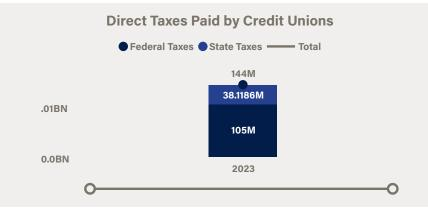
Ratio Federal Taxes Generated/Forgone 2023 Avg

6.91



#### Federal Tax Revenue Generated by Credit Unions, Federal Taxes Foregone by Status





Ratio of Federal Tax Revenue Generated by Credit Unions and Federal Taxes Foregone



## South Carolina Credit Union Economic Impact



4.94K

Induced

\$865M

Credit unions' local non-for-**Jobs Created by Credit Unions** profit nature positively impacts local economies by creating 4.97K employment, boosting output 5K and increasing tax revenue at 3.61K state and federal levels. **0K** Direct Indirect Economic Impact **Tax Revenue Generated by Credit Unions** for South Carolina \$47M (14.09%) Subtype Indirect and Induced \$144M Direct (43.06%) \$144M Additional (42.85%) **Direct Jobs Economic Output Generated by Credit Unions 5**K \$1,305M \$1BN \$633M **SOBN** Direct Indirect **Total Jobs** 14K \$215M \$2BN





### **Tax Revenue Generated by Credit Union Activities**

